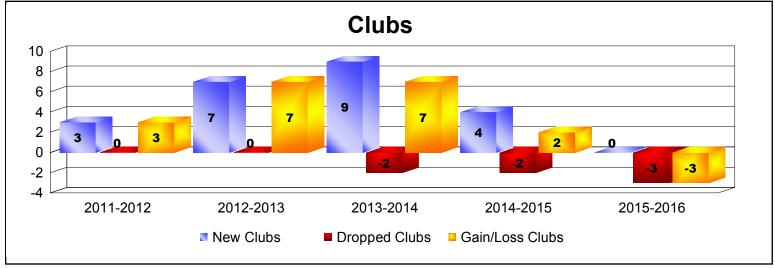
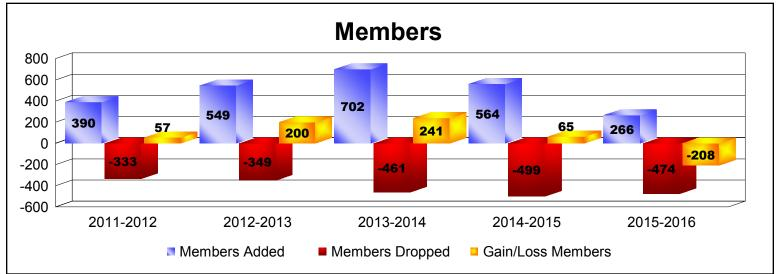
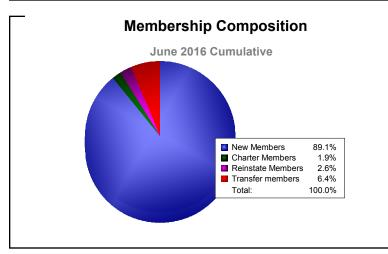
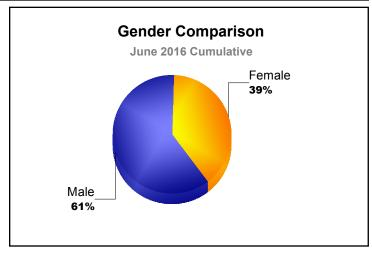
District 2 S4 As of June 2016 Cumulative

Year	New Clubs	Dropped Clubs	Gain/ Loss Clubs	New Members	Charter Members	Reinstate Members	Transfer Members	Total Member Added	Total Members Dropped	Gain/ Loss Members
2011-2012	3	0	3	272	97	13	8	390	-333	57
2012-2013	7	0	7	268	260	13	8	549	-349	200
2013-2014	9	-2	7	301	368	8	25	702	-461	241
2014-2015	4	-2	2	389	147	6	22	564	-499	65
2015-2016	0	-3	-3	237	5	7	17	266	-474	-208
Average	5	-1	3	293	175	9	16	494	-423	71









MBR0065 Page 1 of 1 9/15/2016 10:40:58AM